

My AmeriCorps Release 3

AmeriCorps State Commissions and Programs

User Roles and Management – Understanding & Planning



Introduction

2

The following presentation is designed for state commissions and programs. This presentation will help users understand the user roles as well as the access levels within the My AmeriCorps system. You must have an eGrants account in order to access My AmeriCorps functions.* eGrants is the Corporation for National and Community Service's grant application and management system and the gateway to the My AmeriCorps system.



*For details on how to create an eGrants account, please watch the tutorial on <u>Create and Manage an eGrants Account</u>.

Agenda



Understanding:

- Important Considerations
- Grantee Administrator User Role Defined
- My AmeriCorps User Roles and Access Flow Chart
- My AmeriCorps User Roles Defined: Grantee
 Recruiter, Grantee Member Management
- My AmeriCorps Access Levels Defined: Prime,
 Operating Site, and Service Location

Planning:

- User Roles Map
- Grantee Member Management Role as it Relates to Access Levels





My AmeriCorps Usage – Please be Mindful...

4

- All of the My AmeriCorps tutorials and webinars focus on the functionality of the system rather than grant requirements or program policies.
- The My AmeriCorps system does not include comprehensive compliance checks.
- We recommend that programs set their own policies around system use and monitor usage for compliance. However, we suggest that programs give some thought to how they assign roles and access so that they are comfortable with the level of authority they are giving their users.
- If they have questions they should contact their Program Director or Program Officer.


Grantee Administrator User Role Defined



Grantee Administrator:

- o is an eGrants user role that gives full access to My AmeriCorps functionality.
- Grantee Admins at the **state commission** will have access to all grants, operating sites (or sub-grantees/programs), and service locations at the legal applicant organization.
- Grantee Admins at the state programs/sub-grantees will have access to all grants (or operating sites) and service locations at the legal applicant organization.
- can approve all requests (please contact your Program Officer for guidance on business practices).
- manages organizational information and all users at the legal applicant organization.

My AmeriCorps User Roles & Access Flow Chart



My AmeriCorps User Roles Defined

7

Grantee Recruiter:

 manages most recruitment functions such as create service listings and processes applications, with the exception of enrollment, for the legal applicant organization and all of its associated grants.

Grantee Member Management:

- manages program(s) and members, including enrollment; requires an access level:
 - Prime: refers a grant for the state commission.
 - Operating Site: refers to the sub-grantee or program for the state commission. In the program context, this refers to a grant.
 - Service Location: refers to the exact location where a member serves.

Grantee Member Management User Role Tree Diagram

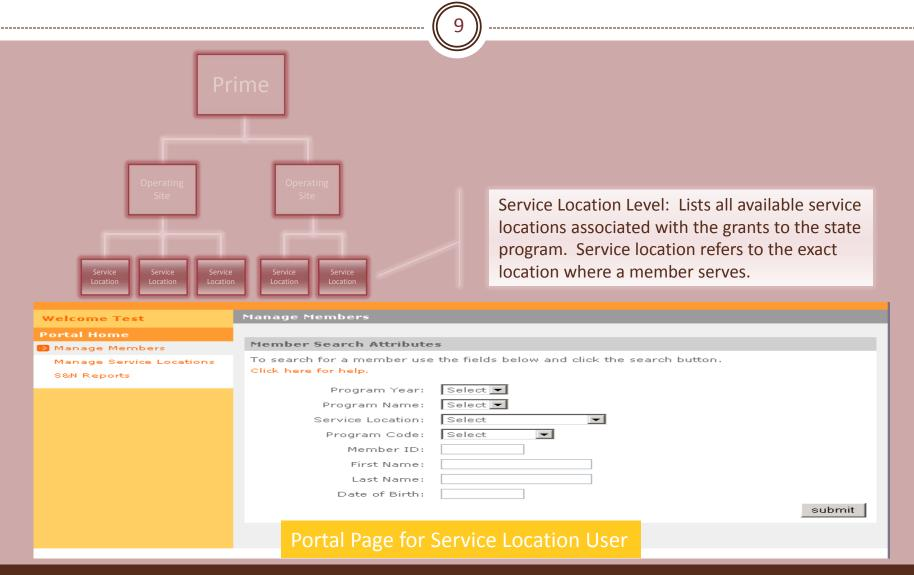
Prime Operating Operating Service Service Service Service Service Location Location Location Location Location

Prime: Refers to a grant to the state commission.

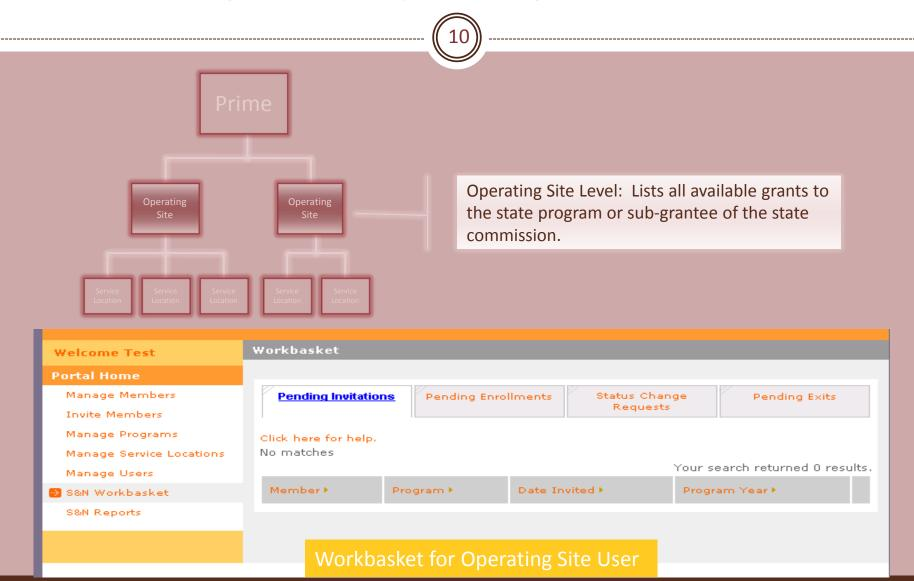
Operating Site: Refers to a sub-grantee or program/grant.

Service Location (new term): Refers to an exact location where a member serves.

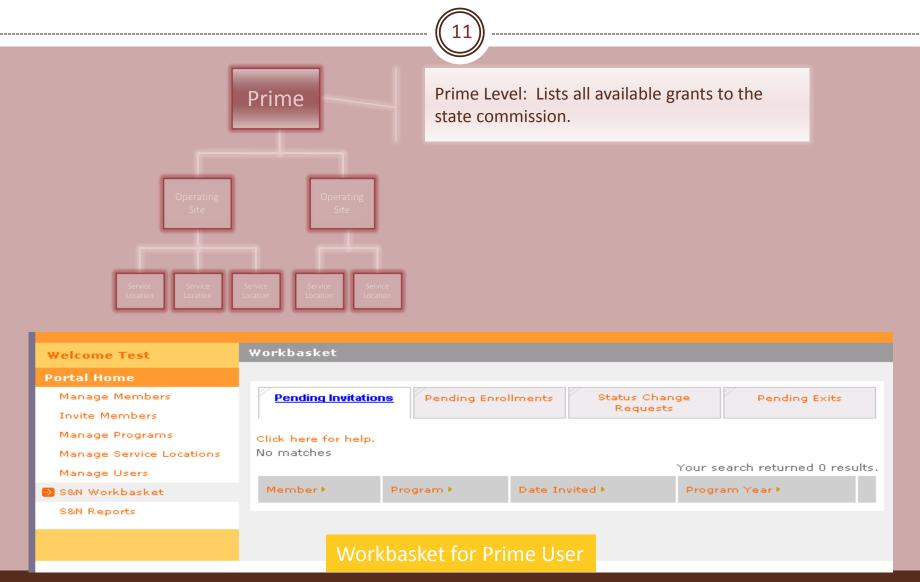
State Programs – Service Location Level Access



State Programs – Operating Site Level Access



State Commissions – Prime Level Access



Grantees User Roles Map

С D Е F G User Action to User Role Mapping for Grantees State and National Grantee Member Management State and National Grantee Member Management State and National Grantee Member Management Access to Sub Grant or National Operating Site Access to only one or many Service Locations Access to Prime or National Grant Manage Members Manage Members is filtered by Grant and Access + Search Members View Members + + Edit Member Info + + + View Member Service Term + + + Correct Member Service Term Create Request for Current Service Term 10 - Enroll 11 -- Change Term 12 -- Suspend + + + 13 -- Reinstate + + + + 14

+

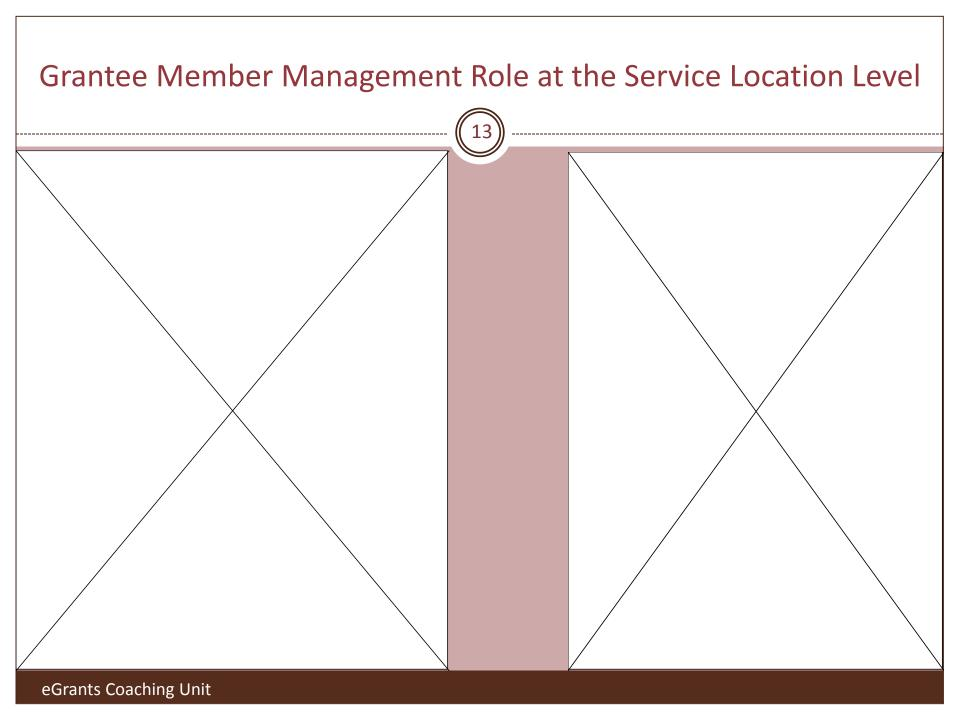
-- Change Service Location

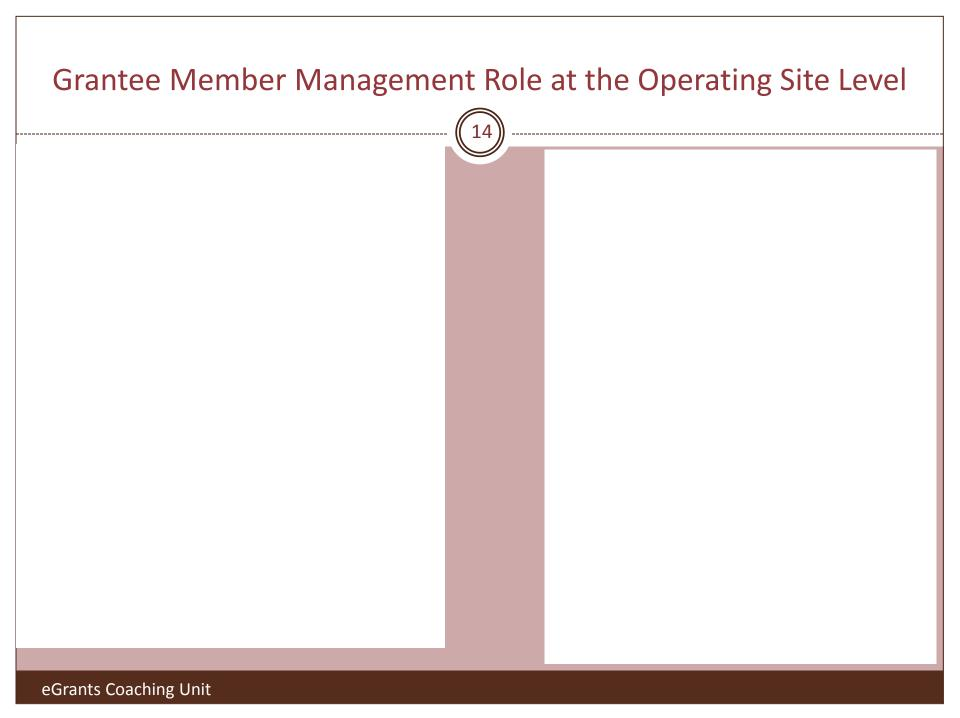
H → H User Actions to Role Mappings 🍑

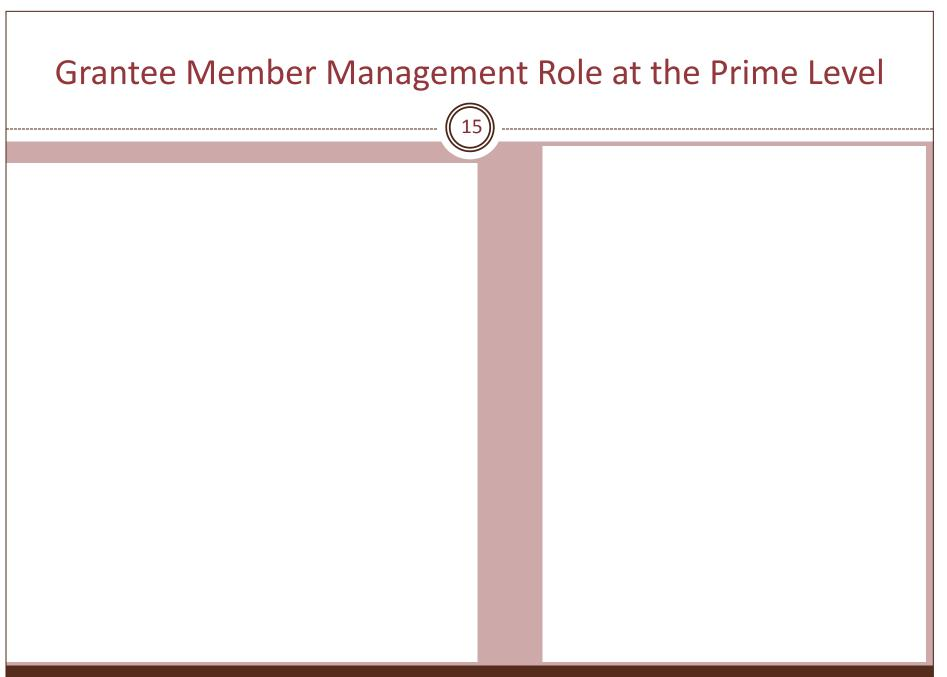
-- Transfer

15

16







What's next?



The Resource Center

- o www.nationalserviceresources.org/ac-training-support
- Includes other tutorials
- Live training and registration schedule

The eGrants Coaching Unit

- 0 1-888-333-8272
- egrantstta@jbsinternational.com
- Training/Technical Assistance

The eGrants Help Desk

- 0 1-888-677-7849
- Technical Assistance
- User name/Password reset assistance

