



#### 2016 Foster Grandparent Program Indian Tribes, Native, Hawaiians, and Pacific Islanders Competition

#### **FGP Performance Measures Overview**



**Technical Assistance Call #3** 

AmeriCorps | Senior Corps | Social Innovation Fund | Volunteer Generation Fund

## **Performance Measurement**

### • Performance Measurement is:

 The ongoing monitoring and reporting of program accomplishments and progress – It explains what level of performance is achieved by the program

### • Performance Measures are:

- Outputs used to ensure effective implementation of a program
- Outcomes used to assess the result of the service provided by the program

## • Theory of Change:

 The mechanism by which programs outline how their programs work based on existing research or practice grounded in evidence and field experience



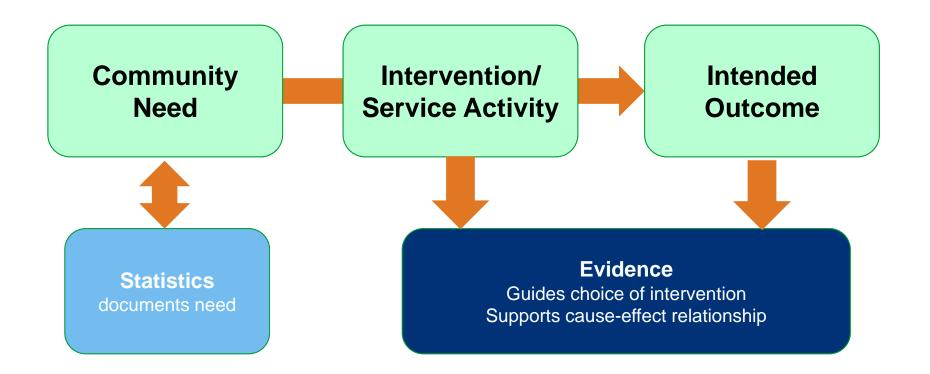
# **Theory of Change (Logic Model)**



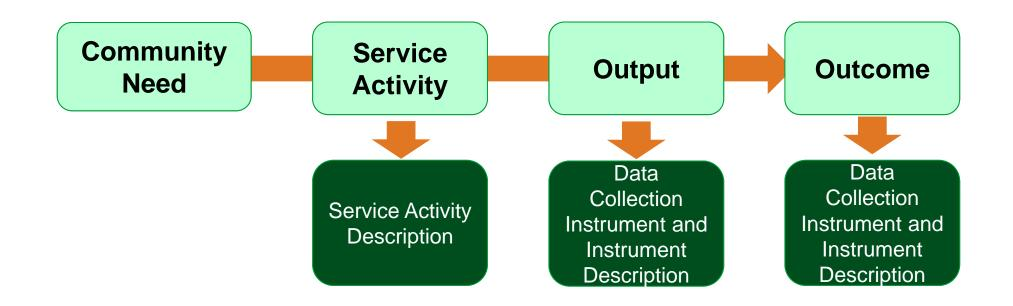


Corporation for

# Theory of Change (Logic Model)



Corporation for





# • Community Need:

- Data documenting problem/need should answer these questions:
  - **SCOPE:** Who and how many are directly affected? How severe is this?
  - **SIGNIFICANCE:** What makes this a compelling need? Is it likely to become worse? What will happen if we do nothing?
  - CAUSE(S): Why does the need exist? How is it perpetuated?



### Service Activity

- The task that volunteers will perform.
- The description should include:
  - Who the beneficiaries are
  - What the volunteers will be doing with them
  - How often volunteers provide service,
  - For how long, and
  - Where the service takes place



### • Outputs:

- Amounts of service provided

(people served, products created, or programs developed)

#### • Outcomes:

- Reflect the changes or benefits that occur
- Can reflect changes in individuals, organization, communities, or the environment
- Address changes in attitudes/beliefs, knowledge/skills, behavior, or conditions



## **Common Pitfalls**

Community Need/Problem statement	Explains service activities instead of presenting data demonstrating the specific issue in the community that the service activities will address.	
	Turns into a "data dump" with too many indirect or unrelated statistics provided.	
	The community need and intended outcome are not closely related.	
Service Activity	Description of the design and service (how often, for how long, and where the service will take place, and who are the beneficiaries) is incomplete.	
Outcome	Isn't likely to result from the service activities proposed.	
	Doesn't directly relate to the community need.	
Statistics	Are not relevant, compelling, or current Do not come from data on program similar to the one proposed (based on design and dosage)	
	Do not make a strong case for the choice of intervention (service activity)	
	Sources are not cited	

**SERVI** 

# **Performance Measures Requirements**

- Focus Areas
  - -Education
  - -Healthy Futures
  - -Other Community Priorities



## **National Performance Measures**

- National Performance Measures requirements and options were updated
  - % of unduplicated volunteers in NPM work plans *removed*
  - Replaced by cost per VSY in outcomes (or outputs in inclusion of people with disabilities for programs historically supporting service in this area)
  - New measures and service activities



# **Performance Measurement Requirements**

For every \$6,000 in annual base federal funding, at least one Volunteer Service Year (VSY) worth of service must be placed in work plans that result in:

1. National Performance Measure **outcomes** in the Education focus area or

2. National Performance Measure outputs in Inclusion of people with disabilities (H15) work plans for grantees that have historically supported programming in this area (see Appendix B).

For work plan projections, 1 VSY = 1 unduplicated volunteer



### **New in Education**



# K-12 Success: **Added** existing post-secondary institution outcomes for tutoring activities

Objective	Output	Service Activity	Outcome
K-12 success	ED2. Number of	Tutoring-Public	ED10: Number of students
	students that	School;	entering post-secondary
	completed participation	Tutoring-Faith-Based	institutions.
	in CNCS-supported K-12 education programs.	School;	ED11: Number of students earning a post-secondary
		Tutoring-Other	degree.



### **New in Education**



# K-12 Success: **Added** existing post-secondary institution outcomes for mentoring activities

Objective	Output	Service Activity	Outcome
K-12 success	ED4A. Number of	Tutoring-Public	ED10: Number of students
	disadvantaged	School;	entering post-secondary
	youth/mentor matches		institutions.
	or children with special or exceptional	Tutoring-Faith-Based School;	ED11: Number of students earning a post-secondary
	needs/mentor matches that were sustained by	Tutoring-Other	degree.
	the CNCS-supported		
	program for at least the		
	required time period.		



## **New in Healthy Futures**

- Created Objective: Inclusion of people with disabilities
- Created output measure to accommodate programs serving individuals with developmental disabilities better integrate into their communities
- This measure is only available to programs that historically support placements in this area. Senior Corps will not expand efforts in this area.

people with v disabilities c	H15. Number of individuals with developmental disabilities receiving services	Transportation; Companionship;	None
disabilities c	•	Companionship:	
t			
	that promote self- determination, independence, productivity,	Companionship—Dept. of Veterans Affairs;	
ai	and integration and inclusion in in community-based	Financial Literacy or Housing Services;	
S	settings	Preventing Elder Abuse;	
		Supporting Integration	Corporati

## **New in Healthy Futures**

• Obesity and Food: **Added** existing output measures that support physical education and nutrition education

Objective	Output	Service Activity	Outcome
Obesity and	H5. Number of children and	HRSA sponsored Home	None.
Food	youth engaged in in-school or	Visiting Programs	
	afterschool physical		
	education activities with the	Coaching	
	purpose of reducing		
	childhood obesity.		
Obesity and	H6. Number of children and	HRSA sponsored Home	None.
Food	youth receiving nutrition	Visiting Programs	
	education with the purpose of reducing childhood	Coaching	
	obesity. HRSA sponsored Home Visiting Programs	Child Life programs	
	None.	Child Safety and Welfare	
		Interventions	



Corporation for

## **New in Healthy Futures**

 Access to Care: Added existing output and outcome measures that support distributing health care information and enrolling individuals into health care programs

Access to Care	H2. Number of clients to whom information on health insurance, health care access and health benefits programs is delivered.	Staffing hotline; Developing materials; Distributing information; Preventing Elder Abuse	None.
Access to Care	H3. Number of clients enrolled in health insurance, health services, and health benefits programs.	Staffing hotline; Developing materials; Distributing information; Preventing Elder Abuse	None.



## **New Option-Other Community Priorities**

• All Senior Corps programs given the option to utilize Other Community Priorities if necessary.

Other Community I	Priorities	
Objective	Output	Outcome
Other	SC1. Grantee met their target for community priority activity. (Yes/No)	None.



### **National Performance Measure Requirement**

# How many Volunteer Service Years (VSYs) do I need in order to meet the requirements?

- Calculate: Total Federal Funding Level divided by \$6,000 = the number of VSYs
- Remember: Work plans are based on expected accomplishment at the *end of the performance period*, i.e. in Year 3. <u>Apply the NPM requirement based on VSYs</u> for Year 3.
- For work plan projections, 1 VSY = 1 unduplicated volunteer



# **National Performance Measures Example**

### For Example:

- Annual Federal Funding Level = \$360,000
- Current number of VSYs = 100
- \$360,000/\$6,000 = 60 VSYs in work plans with NPM outcomes for the Education focus area\*
  - \* Programs historically supporting inclusion of people with disabilities may use output H15 to meet this requirement

## **Example Cont'd**

### In other words

		Minimum	
		Number of	Total Number
		Unduplicated	of
		Volunteers in	Unduplicated
Fed Funding	VSY rate	Outcomes	Volunteers
\$360,000	\$6,000	60	60



### Performance Measures Module Home Page Tab

							home	back to	eGrants application	my account	help log	jout
NAL SY UNITY					Grant	NO Ty	ID: 16SF1803 FA: FY 2016 F pe: New Appli tus: Grantee In	GP Quarter 3 ( cation	Year 1 of single or mu	lti year grant)		
RANTS Perfo	rman	ce l	Meas	ures	Legal A	Submitt pplicant Nai	ed: me: Test Acco	unt				
Page Objective Perfo	ormance Measu	re T	arget Su	mmary								
come to The formance Measures	Add New P	erform	ance Meas	ures						E	Begin	
tule. Please click on "Begin" button to start process of creating formance Measures. applicant will be upleting the following is in the specified order:	Edit Volunt	eer All	location							Edit Volun	teer Allocation	
electing Objectives	Delete or E	dit Per	rformance N	4easures Cr	eated							
ocating Volunteers to h Objective.	Objective	ID	Category Title	Service Activity	Output	Output Target	Outcome	Outcome Target	# of Unduplicated Vols	# of Total Vols Contributing	# of Vol Stations	
eating one or more formance Measures for h Objective.	There are o	urrently	/ no performa	ince measure	created for	this applica	tion.					
ovide "anticipated" data each of the formance Measures.									А		ance Neasures	
mplete and submit ormance Measures exit the Module.												
~												
											Ne	xt
	_										Corporation fo	
											COMM	UN
neriCorps 🛛 S	Senior C	Corp	s So	ocial In	novat	tion Fu	nd 📘	Volunte	er Generat	ion Fund	SERVIC	CE★

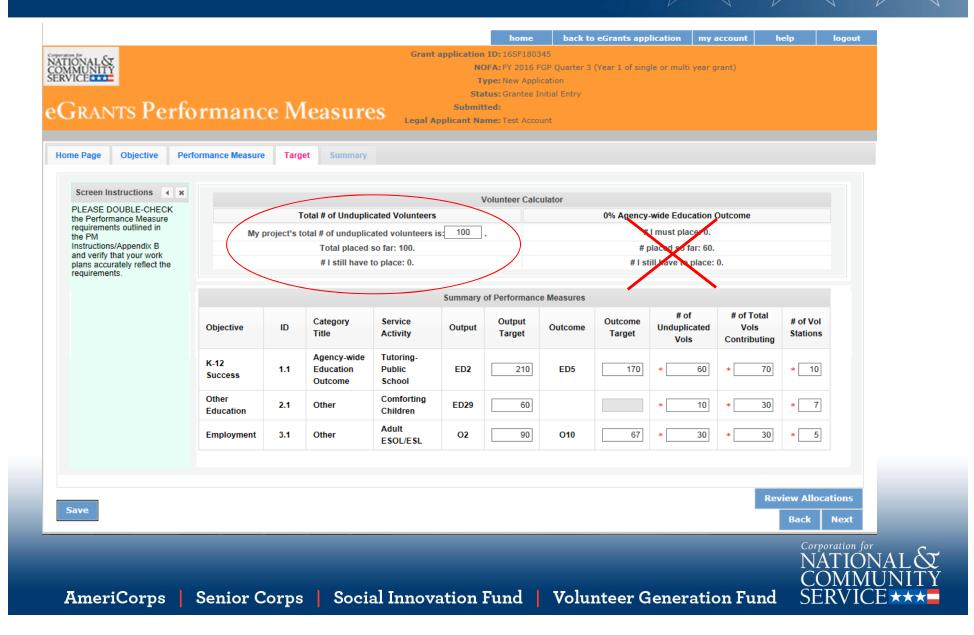
### **Performance Measures Module Objective Tab**

17		Grant application ID: 16SF180345	back to eGrants application	my account	help logout
DNAL &			Quarter 3 (Year 1 of single or multi	i year grant)	
CECC		Type: New Applicat			
De tra De te	Manage	Status: Grantee Initi Submitted:	al Entry		
RANTS Peric	ormance Measures	Legal Applicant Name: Test Account			
e Page Objective Peri	ormance Measure Target Summary				
Screen Instructions 4 ×	* Focus Areas				
On this screen you will elect all objectives for	Economic Opportunity				
our project.	✓ Education				
	Objectives				
	✓ K-12 Success				
	School Readiness				
	✓ Other Education				
	A Hanifibu Futuren				
	Healthy Futures				
	Other Community Priorities				
ve					Next
					Corporation for
					NATIONA

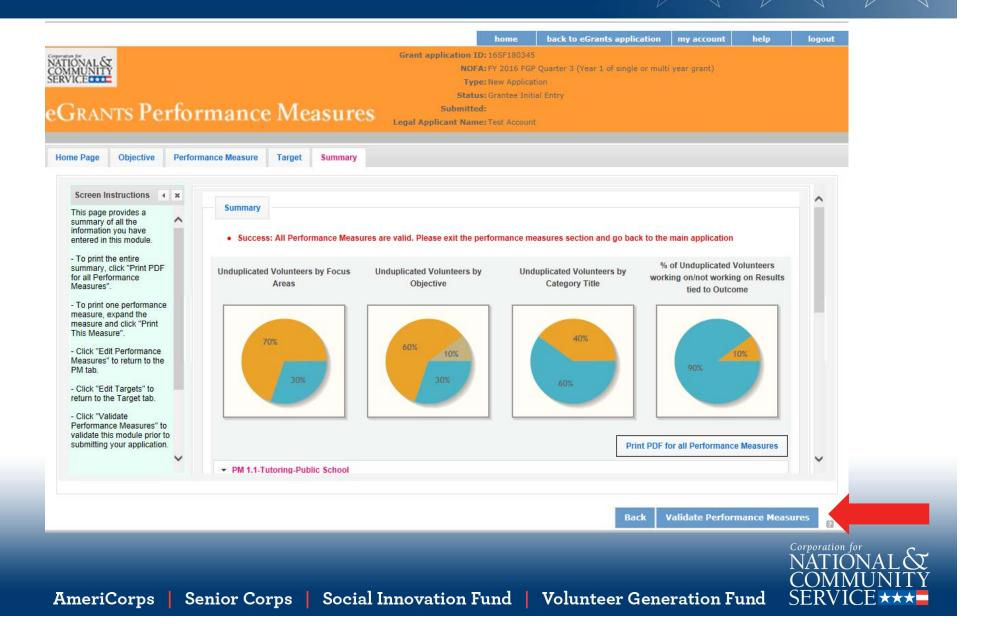
### Performance Measures Module Performance Measures Tab

					home	back to eGrant	s application	my account	help	logout
nl Sz				Grant application ID: 1	6SF180345					
NITY				NOFA: F	Y 2016 FGP Qu	uarter 3 (Year 1 (	of single or mult	ti year grant)		
					lew Application					
<b>D</b>					Grantee Initial I	Entry				
ants Perfor	ma	ince Meas	ures	Submitted:						
				Legal Applicant Name: T	est Account					
ige Objective Perform	nance Me	easure Target Sur	mmary							
				Summary of Performance Mea	asures					
Objective	ID	Category Title		Service Activities	Output	Outcome	Complete	Delete	Edit	
K-12 Success	1	Agency-wide Education C	Outcome	Tutoring-Public School	ED2	ED5	No	Delete	Edit	
Other Education	2	Other		Comforting Children	ED29		Yes	Delete	Edit	
Employment	3	Other		Adult ESOL/ESL	02	O10	Yes	Delete	Edit	
een Instructions 🕢 🗙				Performa	ance Measur	es				^
ab allows you to e sets of aligned	*	Select Category Title	Agency-	wide Education Outcome		~				
rmance measures for e grant activities you	*		<ul> <li>K-12 Su</li> </ul>			✓				
leasure.		Enter Community Need								
in by selecting a ory title.		* Enter Community Need The description of the community need must be completed for each output you select. This needs statement should explain the compelling need that will be addressed by the volunteers. When you develop your community need, be sure to:								
ect an objective for aligned performance	*	Select Output		TY) ED2: Number of students co		CS-supported edu	ucation program		~	
ure.	*	Select Instrument	Attendar	ice Log	*	Enter Instrume	Olve the l	name of the instrum	ent and briefly	
vide a brief description						Description	describe y	who will collect		
e need your project will ess in this		Select Outcome	C (PRIORI	TY) ED5: Number of students wit	th improved ac	ademic performar	nce in literacy an	d/or math	~	
rmance measure.		Select Instrument	Standar	lized Pre\Post Test	~	Enter Instrume	nt Give the r	name of the instrum	ent and briefly	
					-	Description	describe v	who will collect	-	
ect the output you to measure in this set										

### Performance Measures Module Target Tab



### Performance Measures Module Summary Tab





### • Questions?





## **Upcoming Calls**



### • Wednesday, May 18, 2016 - 2:00 p.m. ET

– eGrants Overview
 Dial-in Number: 1-888-942-9868
 Participant Passcode: 9000156
 Replay available until June 30, 2016 - 1-800-628-9698

